Altar Server Guide Contents:

- Entrance Procession
- Priest's Prayers at Chair
- Offertory Procession
- Preparation of the Altar
- Setting the Altar
- Receiving the Gifts
- Communion
- After Communion
- Prayer AfterCommunion
- Closing Procession

Entrance Procession

Back to Contents

Entrance Procession (01):

Crucifer and Acolytes line up even with each other in front of the font.

The priest will signal when to start processing.



Entrance Procession (02):

Altar Servers 1 and 2 will enter behind the Crucifer and Acolytes. They should sing the hymn with the people.



Entrance Procession (03):

Crucifer and Acolytes turn together in front of the altar steps and continue to the back.



Entrance Procession (04):

Servers 1 and 2 stop at the bottom of the stairs and wait for the priest to bow together.



Priest's Prayers at Chair

Back to Contents

Priest's prayers at chair (01):

Altar server 2 waits for the priest to say: "Let us pray." At end of the *Gloria*, or end of *Kyrie* during Lent.



Priest's prayers at chair (02):

When the priest says, "Let us pray," Altar Server 2 takes to book to him.



Priest's prayers at chair (03):

Altar Server may hold the book. Or give the book to the priest if they are not comfortable.



Offertory Procession

Back to Contents

Offertory Procession (01):

Walk together as in procession to the **Baptismal Font** to lead the **Offertory Procession**.



Offertory Procession (01):

Crucifer and Acolytes process without stopping up the center aisle to the Baptismal Font and wait as at the beginning of Mass.



Offertory Procession (02):

Crucifer and Acolytes process without stopping up the center aisle to the Baptismal Font and wait as at the beginning of Mass.



Offertory Procession (03):

When priest gives a sign, Crucifer and Acolytes re-enter just as at the beginning of Mass.





<u>Preparation</u> of the Altar

Back to Contents

Preparation of the Altar (01):

While Crucifer and Acolytes go to the Baptismal font, Servers 1 & 2 set up the altar.




Preparation of the Altar (02):

Server 2 sets the book to the left.

Server 1 arranges other articles.



<u>Preparation of the Altar (03)</u>: Server 1 places the corporal.




<u>Preparation of the Altar (04):</u>

Corporal is placed in the middle of the altar, close to the edge.




Preparation of the Altar (05):

Then Server 1 simply unfolds the corporal.



<u>Preparation of the Altar (06)</u>: Unfolding the corporal.



<u>Preparation of the Altar (07)</u>: Unfolding the corporal.



Setting the Altar

Back to Contents

Setting the Altar:


Place the corporal, cross down, and simply unfold it where it is.





Setting the Altar:

After placing the corporal, simply leave it. DON'T FLIP IT.



VIDEO

Setting the Altar:

After placing the corporal, simply leave it.

DON'T SHAKE IT SO TJAT IT LAY FLATTER.



Receiving the Gifts

Back to Contents

Receiving the Gifts (01):

Altar server 2 goes with the priest to receive the gifts. Altar server 1 get the pitcher, bowl, and towel for the handwashing.



Receiving the Gifts (02): Receiving the gifts of bread and wine.



Receiving the Gifts (03):

Priest and server(s) bow to the people. The priest gives the gifts to the servers, then all bow again.



Receiving the Gifts (04):

After preparing the bread and wine the priest washes his hand. Both servers bow and return to their seats.



Communion

Back to Contents

Communion (01):

After the Sign of Peace and during the Lamb of God, the acolytes go with the EM to the Reservation Chapel.





Communion (02):

Acolytes will open the doors for the EM and latch the doors to stay open.



Communion (03): Latching the Doors.



After Communion

Back to Contents

After Communion (01):

After priests finishes with communion, Servers 1 & 2 help collect everything from the altar.



After Communion (02):

Server 1 removes the book. Server 2 removes the vessels and corporal and takes them to the Credance table.



After Communion (03):

Note: Server 2 may need to take two trips.





Prayer After Communion

Back to Contents

Prayer after Communion (01):

After Communion, Altar server 2 waits for the priest to say: "Let us pray."



Prayer after Communion (02):

It is the same as at the beginning of Mass.



Prayer after Communion (03):

It is the same as at the beginning of Mass.



Closing Procession

Back to Contents

Closing Procession (01):

As the music begins for the final hymn, Crucifer and Acolytes move to the front of the altar.



Closing Procession (02):

They stop at second or third Pew and turn around. (Note the difference from the Offertory Procession!)



Closing Procession (03):

Altar servers 1 & 2 move together to the front of the altar.




Closing Procession (04):

All face the altar and wait for the priest.



Closing Procession (05):

Priest reverences the alter and the meets the servers.



VIDEO

Closing Procession (06):

All bow together and then turn to leave.

